

### TRIM BOARDS SPECIALTY BOARDS & MOLDINGS

INTERIOR/EXTERIOR USE | LEARN ABOUT THE  $30_{yr}$  warranty & our protected process



### CRAFTSMANSHIP PAYS.

The first thing you notice on a home is the detail work. Builders use WindsorONE Trim Boards ජ Moldings on their projects because craftsmanship pays. It gets your work noticed and generates referrals.



888.229.7900





Boards are made of real wood, finger jointed and coated with three coats of acrylic latex primer. All boards are protected with a 30 year

warranty against rot, insects & mold. WindsorONE+ Protected Boards can be used for both interior and exterior use. The back of all WindsorONE+ Protected boards contain an ink stamp ("WindsorONE+ Protected") to be easily identified.



### WindsorONE <> T R A D I T I O N A L :

Boards are made of real wood, finger jointed and coated with three coats of acrylic latex primer. WindsorONE Traditional Boards

can be used for both interior and exterior use. The back of all WindsorONE Traditional boards contain an ink stamp ("WindsorONE Traditional") to be easily identified.



## BUILD AMERICA

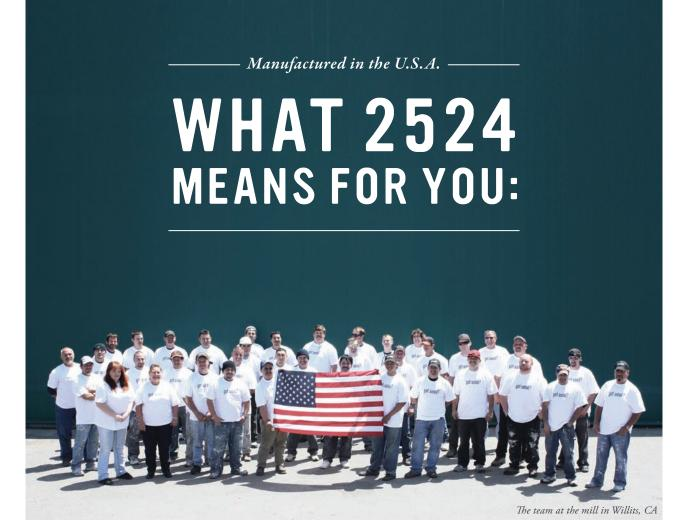
WindsorONE PRODUCTS ARE

### MANUFACTURED IN THE USA

IN SURRY, VA & WILLITS, CA -

### AVAILABLE AT YOUR LOCAL LUMBERYARD

See our dealer locator at www.WindsorONE.com





**200,000** American jobs are lost to outsourcing each year.



**5%** If builders bought an additional 5% more building materials manufactured in the U.S...



**220,000** more jobs would be created here in the U.S.



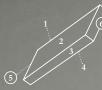
**45¢** When you buy locally 45¢ of your dollar gets returned to your local community, vs. 15¢ otherwise.

# HEALTH STARTS AT



**SUSTAINABLE, NO WASTE** Sustainably harvested No-waste waterborne components No-waste priming process

No added urea-formaldehyde



### PATENTED & PROPRIETARY

Patented application process Proprietary DuraPrime<sup>TM</sup> primer Save time repairing & painting

The brightest white primer on all 6 sides





**NO HARMFUL ODORS** Safe to live with & work with No harmful off gassing

Gold Indoor Air Quality Rating

### 

For boards & specialty boards that have the


### **PROPRIETARY PROTECTION PROCESS**

The most stable boards on the market A safe, ecologically sound, waterborne process Unlike other treatments, ours protects to the core

WindsorONE+ protects 100%	Others do n protect hea	



For more info on the WindsorONE+ Protected and our clean technology processes, k visit www.WindsorONE.com 5



### STRAIGHT, TIGHT & TRUE:

Have you ever picked up a 16ft or 20ft board and stared down it? Often you'll notice twisting and cupping on a longer board. Not the case with WindsorONE Trim Boards; industry-leading finger joining and edge gluing ensure you get one of the most straight, tight and true trim boards on the market.

#### THE KATZ ROADSHOW:

Educating the builders of today and tomorrow on proper building practices is imperative. This is why WindsorONE is a Global Sponsor of the Katz Roadshow; an interactive workshop held at lumberyards that teaches and reinforces proper building practices. To find out when one will be at a lumberyard near you visit www.katzroadshow.com.



### INSTALLATION SIMPLIFIED<sup>\*</sup>:





### 6" Install 6" above grade: Trim should be installed at least 6" from ground.



2" Install 2" above porches, roofs, etc: 2" breaks are crucial on the porches, roofs and all flat surfaces (patios, decks, etc).



1/4" 1/4" above flashing: Flashing is imperative, but maintain a 1/4" gap for a capillary break.



PRIME Prime ALL cuts: Even butt joints and miters, unless using exterior grade glue.



LIMITED GEOGRAPHY: S1S2E boards are not available everywhere... check with your local Pro Lumberyard or call 888.229.7900.



### S1S2E TRIM BOARDS

### ALL S1S2E BOARDS ARE +PROTECTED

16'	20	,	<b>30</b> Year warranty* on +Protected boards
•	•	1x2	-
•	•	1x3	
•	•	1x4	
•	•	1x6	
•	•	1x8	
•	•	1x10	
•	•	1x12	
		<sup>5</sup> / <sub>4</sub> x 3	
•	•	<sup>5</sup> / <sub>4</sub> x4	
•	•	<sup>5</sup> / <sub>4</sub> x6	
•	•	<sup>5</sup> / <sub>4</sub> x8	
•	•	$^{5}/_{4} \ge 10$	
•	•	<sup>5</sup> / <sub>4</sub> x12	
		$^{8}/_{4} x2$	
•	•	$^{8}/_{4} \mathrm{x4}$	
•	•	<sup>8</sup> / <sub>4</sub> x6	
•		$^{8}/_{4} \ge 8$	
		$^{8}/_{4} \ge 10$	
•	•	<sup>8</sup> / <sub>4</sub> x12	



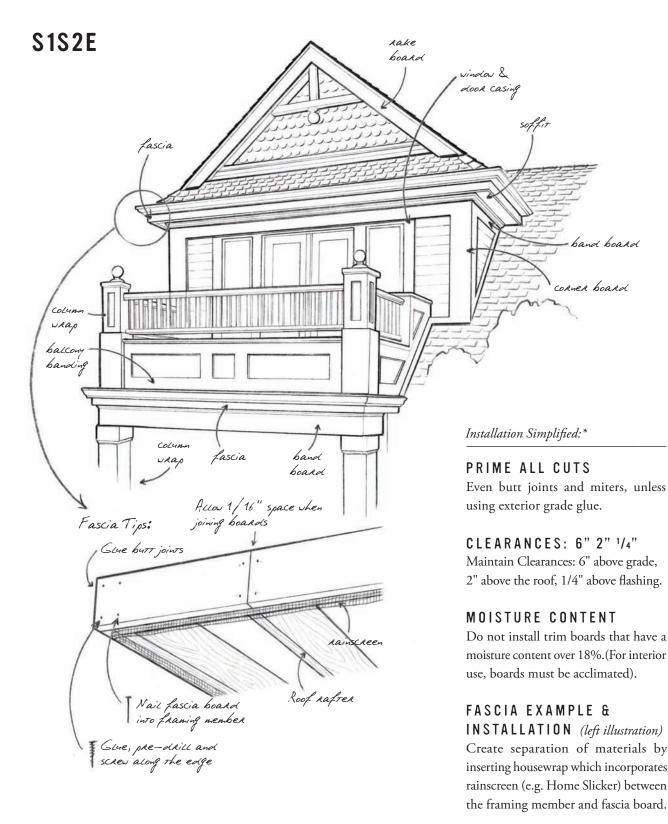
### REVERSIBLE ROUGH SAWN ON ONE SIDE, SMOOTH ON OTHERS WITH EASED EDGES

All S1S2E products are protected with a 30 year warranty against rot, insects and mold. Durable for the exterior, healthy for the interior.



### S1S2E TRIM BOARDS: REVERSIBLE ROUGH/SMOOTH FACE

- 1. SOFFIT & RAKE BOARD jobsite photo from the WindsorONE archive
- 2. LARGE SCALE PORCH TRIM jobsite photo from the WindsorONE archive
- 3. PORCH LID & VERTICAL BANDING by Jeffrey J. Masters Construction in HI
- 4. ROUGH SAWN CORNER BOARD & CASING matching natural textures by Streamline Builders in CA
- 5. FAÇADE TRIMMED IN S1S2E by Streamline Builders in CA
- 6. BOLD BAND BOARDS jobsite photo from the WindsorONE archive

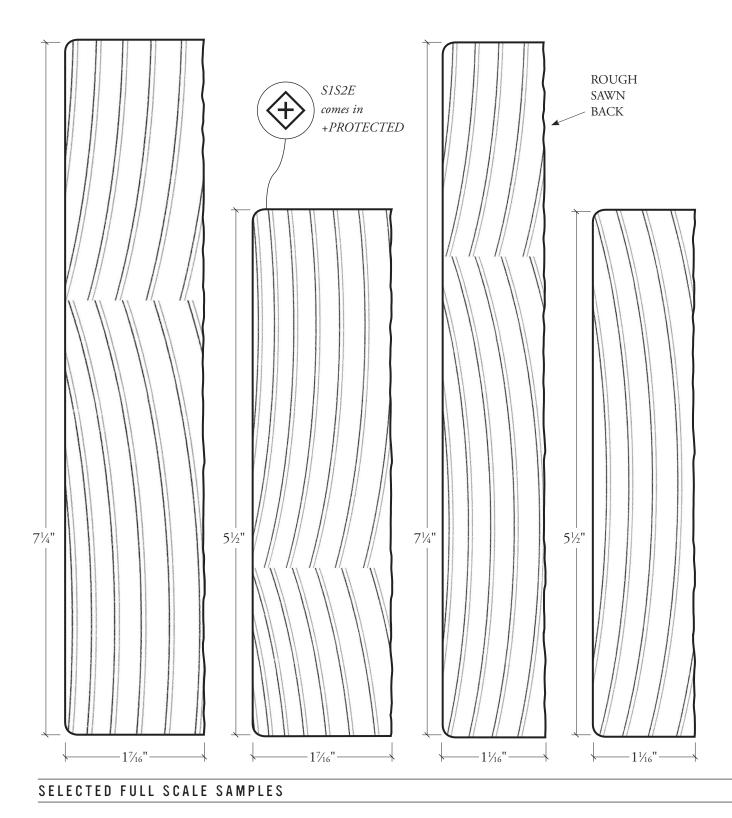


Remember, make sure that there is 2" of clearance between your fascia and all roofing materials.

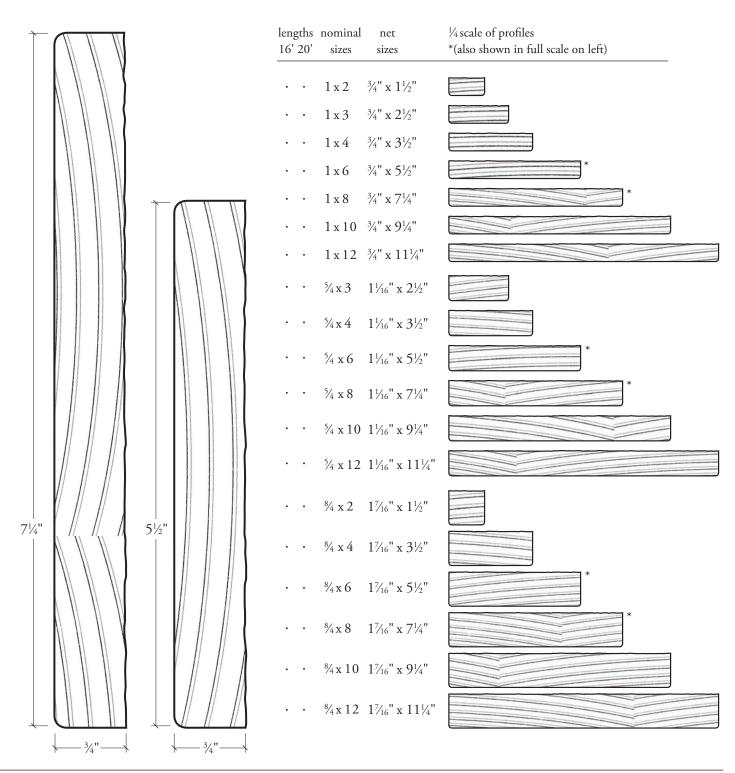


### S1S2E BOARDS: REVERSIBLE ROUGH-SAWN, 2 EASED EDGES

SCALE




### S1S2E BOARDS (WITH WindsorONE+ PROTECTED 30yr WARRANTY)



S1S2E 1/4 SCALE

+Protected S1S2E Trim Boards: visit webpage | download pdf 13



LOOK FOR THE STAMP: Traditional or Protected? Look for the "+Protected" stamp on the back of the board to tell the difference.



### S4SSE TRIM BOARDS

TRADITIONAL or	PROTECTED
<b>16'</b> +Protected & Traditional in 16' lengths**	<b>30</b> Year warranty* on +Protected boards
1x2 🖂	1x2
1x3 🗔	1x3
1x4 🗔	1x4
1x5 🗔	1x5
1x6 📖	1x6
1x8	1x8
1x10	1x10
1x12	1x12
$5/_{4} \times 3$	$\frac{5}{4}$ x 3
<sup>5</sup> / <sub>4</sub> x 4	$\frac{5}{4}$ x 4
<sup>5</sup> / <sub>4</sub> x5	$5/_{4}$ x 5
<sup>5</sup> / <sub>4</sub> x6	$5/4 \times 6$
<sup>5</sup> / <sub>4</sub> x 8	<sup>5</sup> / <sub>4</sub> x 8
<sup>5</sup> / <sub>4</sub> x 10	$\frac{5}{4} \times 10$
<sup>5</sup> / <sub>4</sub> x12	<sup>5</sup> / <sub>4</sub> x12

\*\*Inquire about 12' & 20' lengths in your area



### SMOOTH SURFACE 4 SIDES

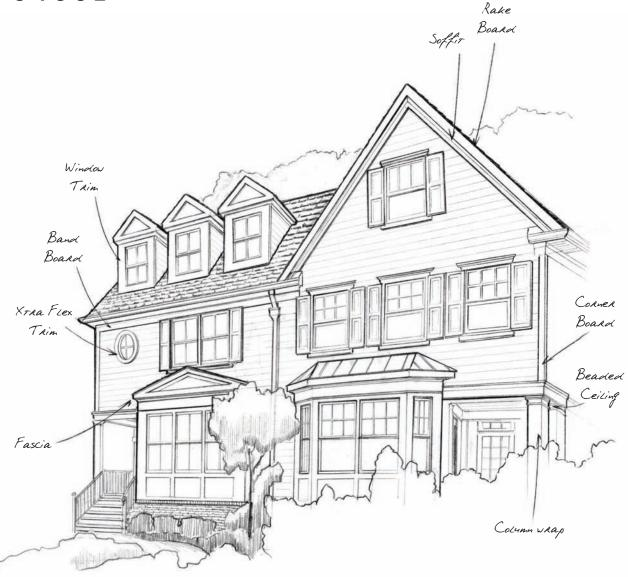
All WindsorONE Trim Boards come with a three coat, 100% acrylic latex, industry leading primer ensuring a smooth finish. Bottom line, it saves you time and money on the jobsite.



### S4SSE TRIM BOARDS: FOR INTERIOR & EXTERIOR USE

- 1. COFFERED CEILING & WAINSCOTING by Compton Homes in AL
- 2. EXTERIOR TRIMMED OUT IN S4SSE jobsite photo from the WindsorONE archive
- 3. BUILT-IN CABINETRY by Bill Fagan Construction & Woodworking in CA
- 4. COLUMNS by RC Construction in CA
- 5. EXTERIOR BAY WINDOW TREATMENT jobsite photo from the WindsorONE archive
- 6. ACCENTUATING AN ENTRANCE by Jeffrey S. Rotsko in CA

### S4SSE



### INSTALLATION SIMPLIFIED\*:



### **PRIME ALL CUTS** (Even butt joints and miters, unless

using exterior grade glue).



### MOISTURE CONTENT

Do not install trim boards that have a moisture content over 18%. (For interior use, boards must be acclimated).

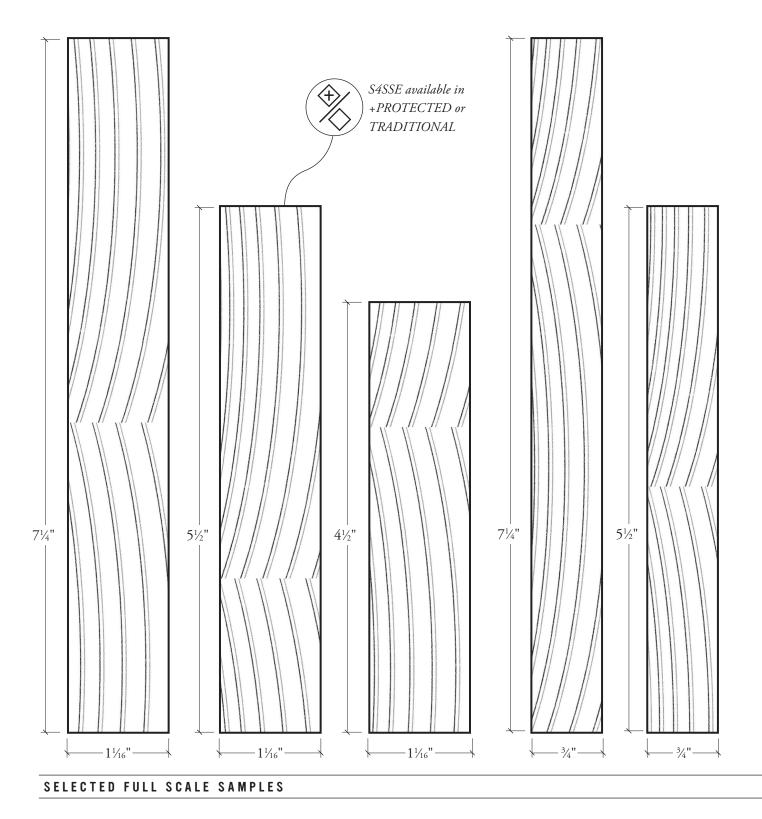


### CLEARANCES: 6" 2" 1/4"

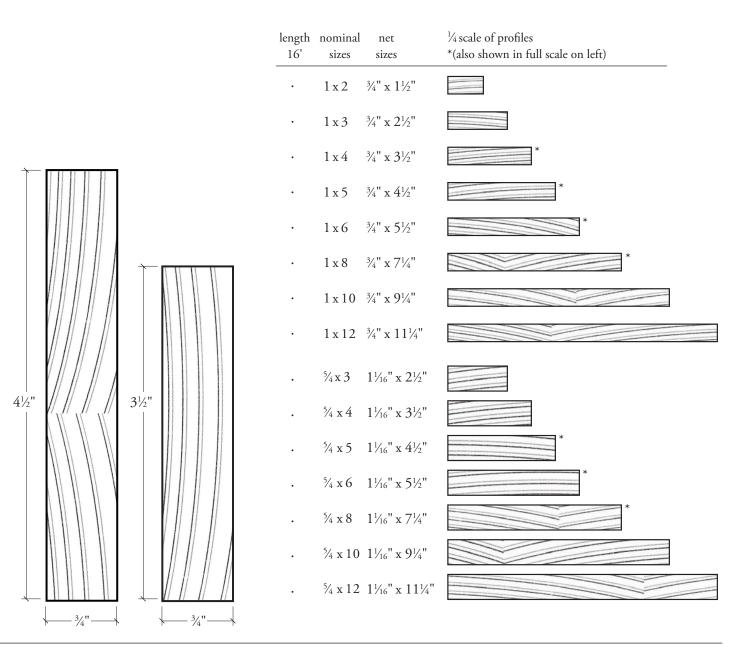
Maintain Clearances: 6" above grade, 2" above the roof, 1/4" above flashing.



### S4SSE BOARDS: SMOOTH SURFACE 4 SIDES, SQUARE EDGES



#### S4SSE BOARDS (AVAILABLE WITH WindsorONE+ PROTECTED 30yr WARRANTY)

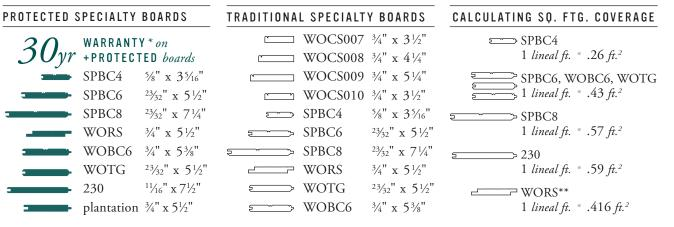


#### S4SSE 1/4 SCALE

Tongue & groove boards come in 16' lengths Beaded casing boards come in 17' lengths



brief:




20 \*Warranty based on proper installation, see kwww.WindsorONE.com/install for details



### SPECIALTY BOARDS

Are you looking for a way to make your project unique? WindsorONE Specialty Boards are perfect for when you really want people to stop and take notice. No 4x8 sheets here, 16' precision boards give your projects depth & detail that is second to none. Whether you want a beaded porch ceiling or want to add some detail to your window casing, WindsorONE Specialty Boards always highlight your work.



### PRECISION 16' TONGUE & GROOVE BOARDS

- 1. WAINSCOTING & DOOR COVER feat. WindsorONE Classical Craftsman Moldings by Streamline Builders in CA
- 2. PORCH LID WITH BEAMS by Joe Denman Carpentry for Baker Barn & Restoration in PA
- 3. COFFERED CEILING WITH BEADED CEILING & WALL SKINNING ON BUILT-INS by Custom Touch Carpentry in MA
- 4. CEILING LID WITH SKYLIGHT DETAIL by TS Inc. in CA
- 5. ALONG AN ARCH by Curry Construction in MD
- 6. EXTERIOR SOFFIT DETAIL by Holland Construction in CA



Don't forget to stagger joints!

Interior in-use moisture content is approx 8%.

Also check with your regional area for recommended approx moisture content.



SPECIALTY BOARDS

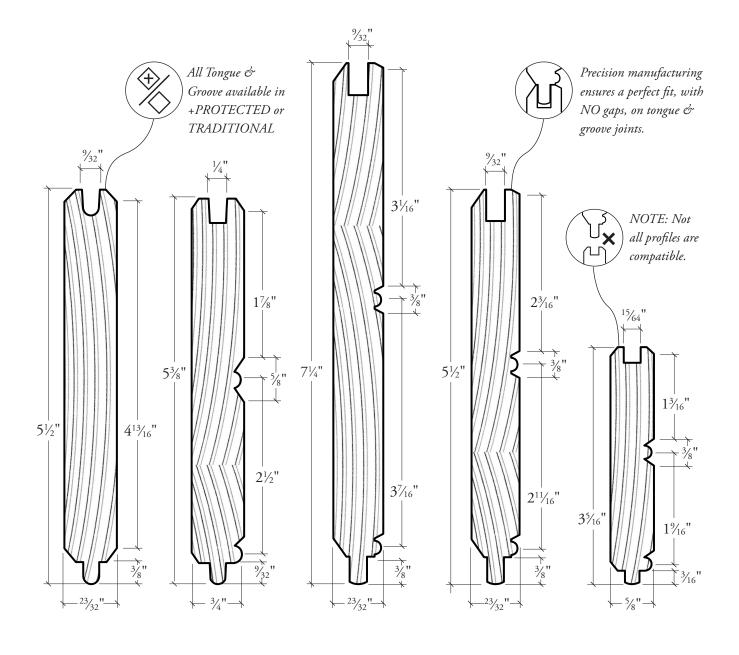
3/4' All Beaded Casing comes in 17' lengths! · 3½"-1/4" 3/4 3½<u>"</u> ROUGH SAWN BACK 3/4 4¼"-7½" 3/4" 5½" 51/8" 67/8" 51/4"-5½"-3/4" 3/8' 3/8 <sup>11</sup>/<sub>16</sub>"\_ - <sup>3</sup>/4"-3/4" ROUGH SAWN BACK

5/16

BEADED CASING & SHIPLAP		"HAWAIIAN PATT	ERNS"
WOCS009 single beaded casing 17'	WOCS010 double beaded casing 17'	PLANTATION	230
WOCS008 single beaded casing 17'	WORS interior reversible shiplap 16'	tongue &	tongue &
WOCS007 single beaded casing 17'		groove board	groove board
		20'	16'*

24 For more information on our Specialty Boards collection, specifications & installation instructions, please visit www.WindsorONE.com

#### SPECIALTY BOARDS (AVAILABLE WITH WindsorONE+ PROTECTED 30yr WARRANTY)



TONGUE & GROOVE					
WOTG	WOBC6	SPBC8	SPBC6	SPBC4	
tongue &	wide tongue &	standard tongue &	standard tongue &	standard tongue &	
groove board	groove bead board	groove bead board	groove bead board	groove bead board	
16'*	16'*	16'*	16'*	16'*	

+Protected Specialty Boards: visit webpage | download pdf \*Inquire about 12' & 20' lengths in your area 25


—Four Floor to Ceiling Styles of the WindsorONE—

### CLASSIC AMERICAN MOLDING COLLECTION

### CLASSICAL COLONIAL STYLE



### GREEK REVIVAL STYLE



### HISTORICALLY ACCURATE MOLDINGS

Brent Hull, a graduate of the prestigious North Bennett Street School and historic millwork expert, designed the WindsorONE Molding Collection. Comprised of four historically inspired Styles: Classical Colonial, Greek Revival,

Classical Craftsman and Colonial Revival. Each includes all the components to design an architecturally proportionate room, eliminating guesswork. Go with a complete Style or mix and match to create your own signature look.


### CLASSICAL CRAFTSMAN STYLE



### COLONIAL REVIVAL STYLE







#### HISTORICAL BACKGROUND: 1725-1820

The Classical Colonial Style captures the feel of the 18th century. Designed after the historic William Gibbes House

in Charleston, South Carolina, where the rooms and walls are symmetrical, balanced and perfectly proportionate.

1/7



WOBM001





↑ FULL SCALE↑
WindsorONE Moldings

↑ UNDERSIZED↑ Stock Moldings

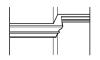


VS.

The two-piece casing adds detail & depth. A monumental four-piece built up cornice, chair rail, casing and base are all proportioned so that they can complement each other.

#### INSTALLATION SIMPLIFIED\*:

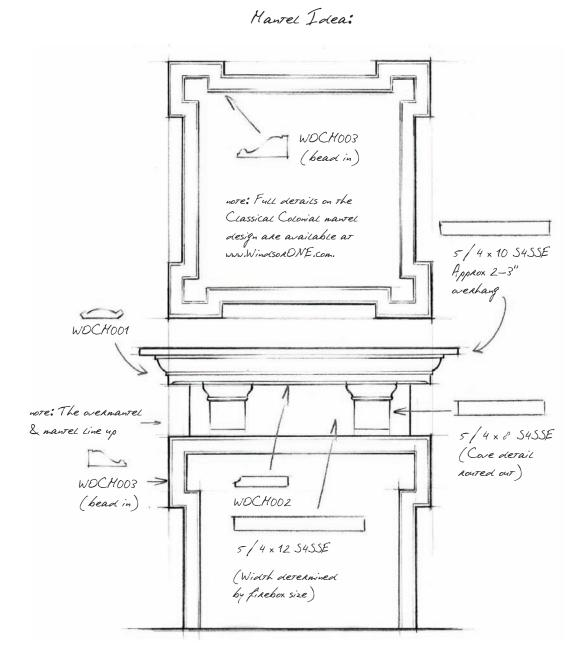
An ideal height for most chair rails in the typical American home is 28"-32" off the ground.



#### AVAILABLE IN CURVED:

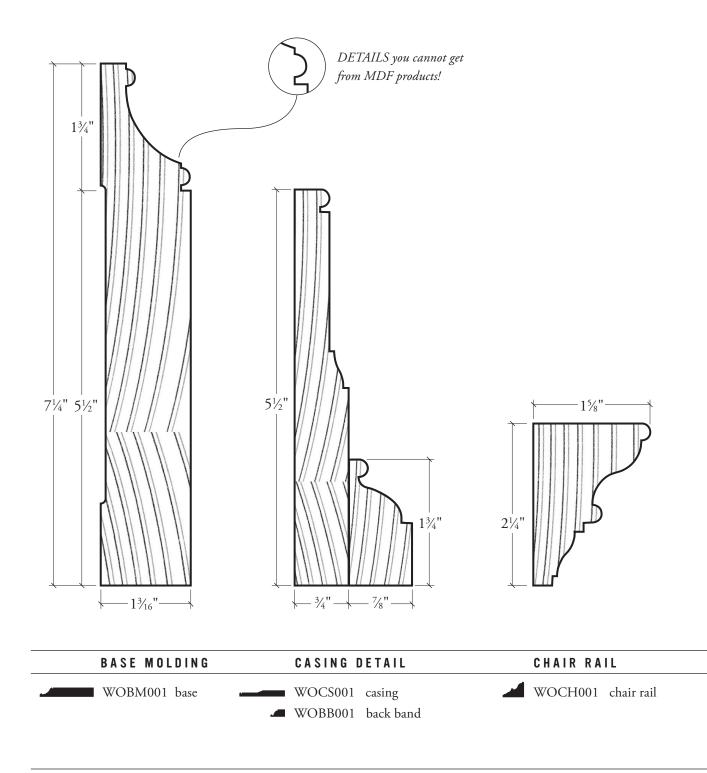
All WindsorONE molding profiles are available in Xtra Flex for arched windows and doorways.



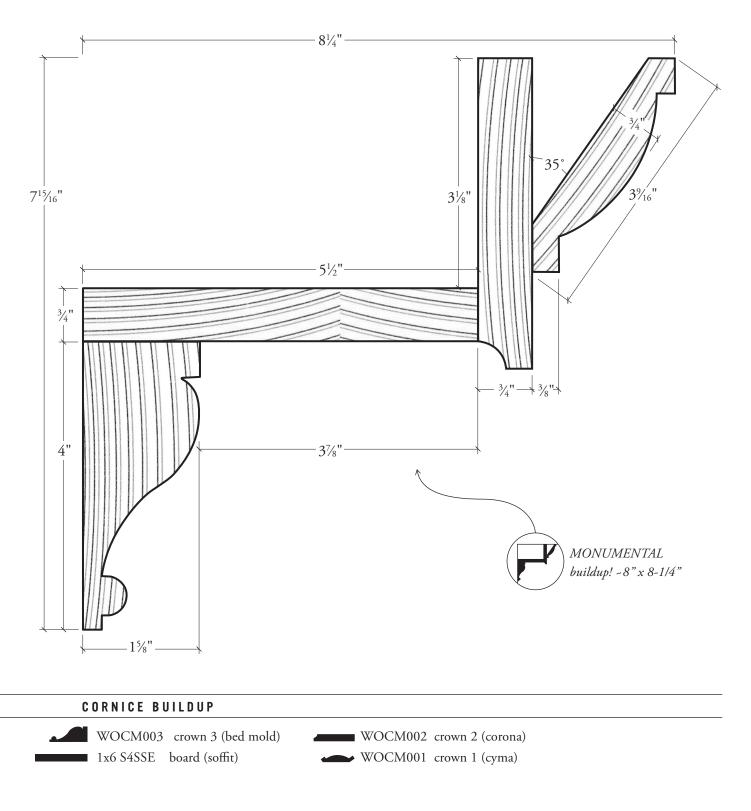





SCALE



a whole room molding collection







#### HISTORICAL BACKGROUND: 1820-1840

Based on the ellipse rather than the circle, this style was founded on the principles of classic Greek architecture.

This style flourished as American builders, fueled by patriotism, moved away from more traditional English styles.



cornice buildup: WOCM004 1x2 S4SSE

casing buildup: WOCS007 WOBB002 1x2 S4SSE

stool buildup: WOWS001 WOCS007

WOBM002





† FULL SCALE† WindsorONE Moldings

↑ UNDERSIZED↑ Stock Moldings



VS.

The Greek Revival Style is characterized by the elliptical radius found in the Golden Rectangle's nautilus shell.

#### INSTALLATION SIMPLIFIED\*:

Use 23ga micro pins or brad nails for small moldings or delicate small returns.

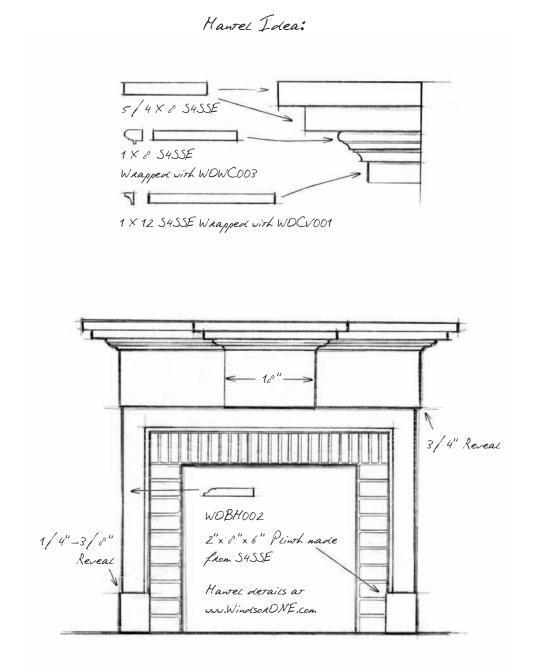


#### AVAILABLE IN CURVED:

All WindsorONE molding profiles are available in Xtra Flex for arched windows and doorways.



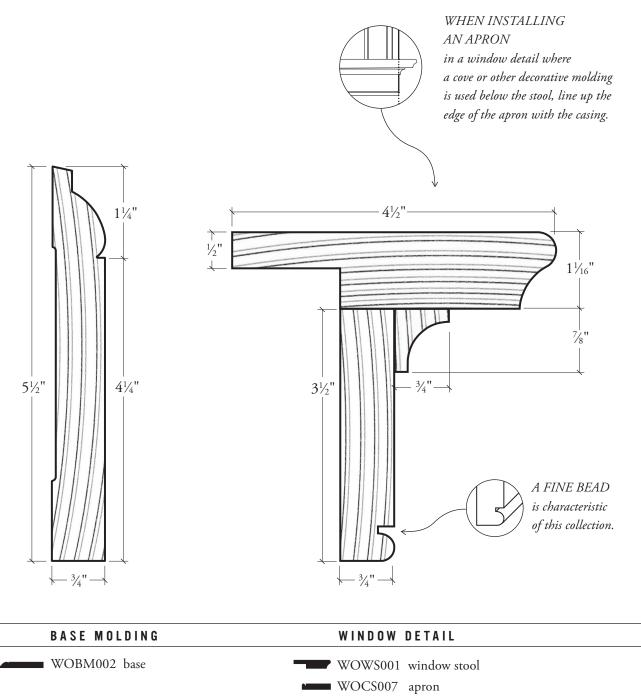
#### GREEK REVIVAL



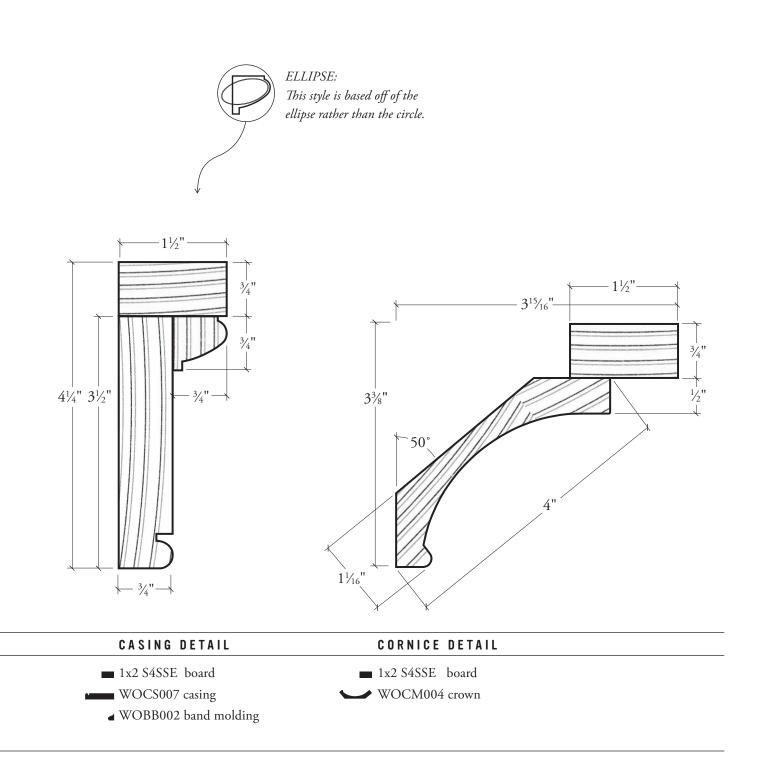


#### GREEK REVIVAL COLLECTION


#### SCALE

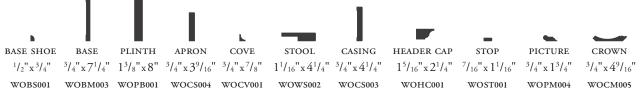


a whole room molding collection



For more information on our Greek Revival collection, specifications & installation tips, please visit **k** www.WindsorONE.com 39





#### HISTORICAL BACKGROUND: 1900-1930

The Classical Craftsman Style is inspired by the Arts and Crafts, Bungalow and Prairie movements. These movements rejected Victorian era excesses and embraced the desire to emphasize "man-made" over "machine-made" materials.





† FULL SCALE† WindsorONE Moldings



↑ UNDERSIZED↑ Stock Moldings



VS.

1. Craftsman header cap and window sill buildup connected by casing. 2. Example of the header buildup used to cap wainscot (shown with WindsorONE T&G profile WOTG wainscoting).

#### INSTALLATION SIMPLIFIED\*:

The ideal space between picture mold and crown is 4" to 8," no less than 2."



#### AVAILABLE IN CURVED:

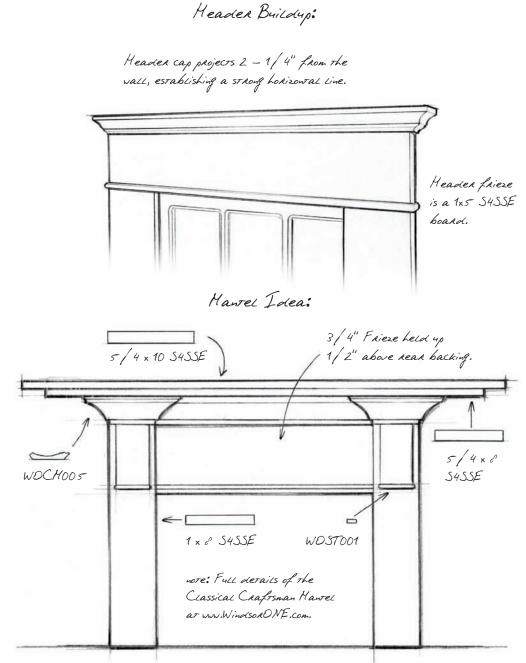
All WindsorONE molding profiles are available in Xtra Flex for arched windows and doorways.



1. & 2. Photos from a project by Streamline Builders in CA.

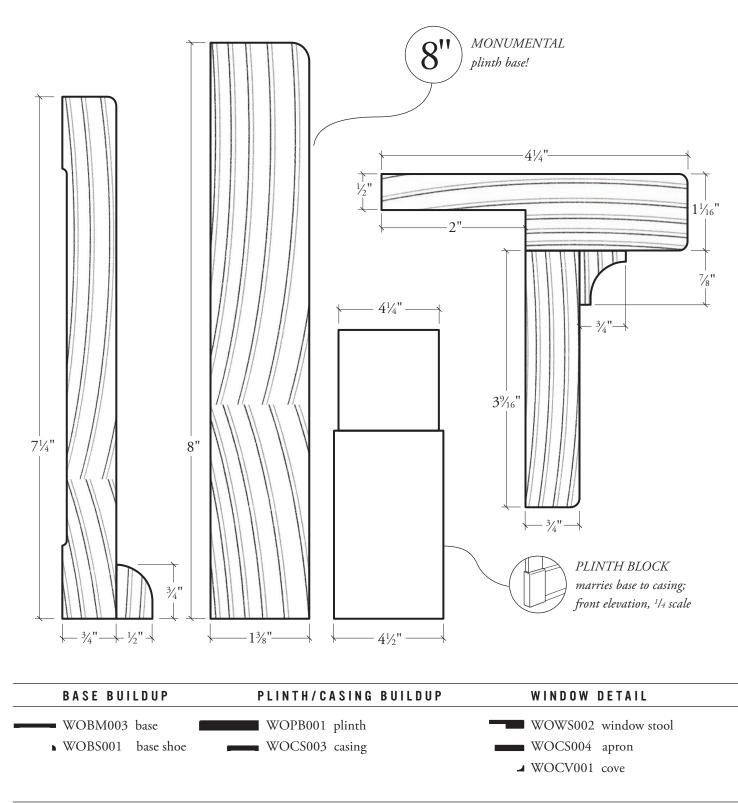
42 \*For full installation instructions, please visit k www.WindsorONE.com/install

#### CLASSICAL CRAFTSMAN

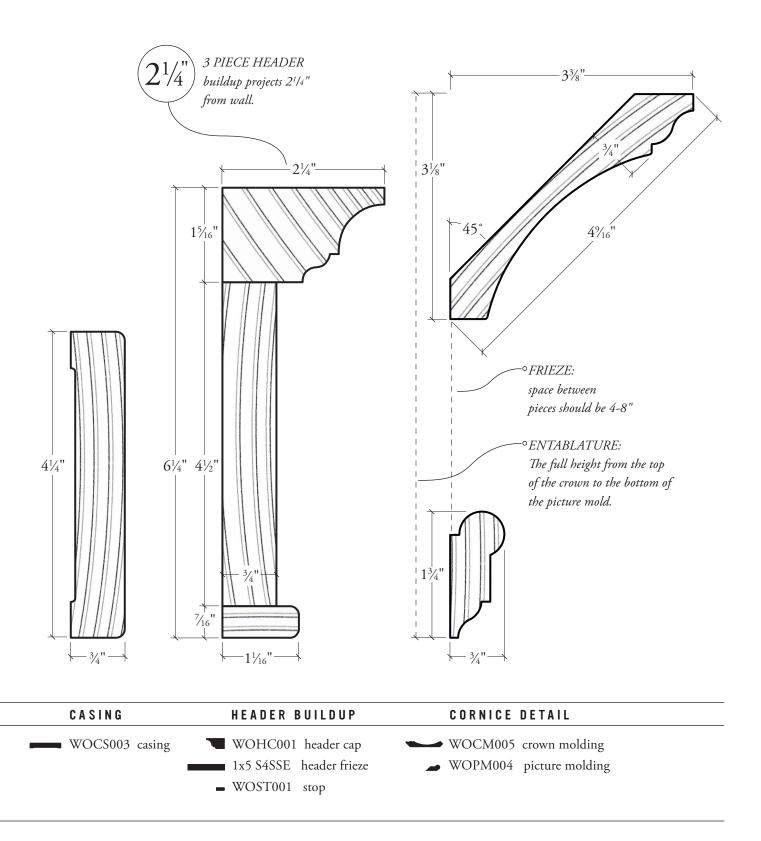




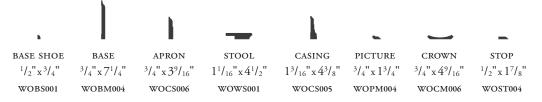
SCALE



a whole room molding collection







#### HISTORICAL BACKGROUND: 1920-1940

Capturing the spirit of classical details on a smaller scale and the revival of old world styles, the Colonial Revival Style reflects a new interpretation of classical orders with a distinctively American feel.





VS.

† FULL SCALE† WindsorONE Moldings

1 UNDERSIZED Stock Moldings



1. The depth and clarity of the casing helps to define doors, windows and returns, elevating them again to a place of prominence in the home. 2. The base molding wraps around the room aligning with the base on the mantel.

#### INSTALLATION SIMPLIFIED\*:

The gap between the crown and picture mold is often painted to create a full entablature.

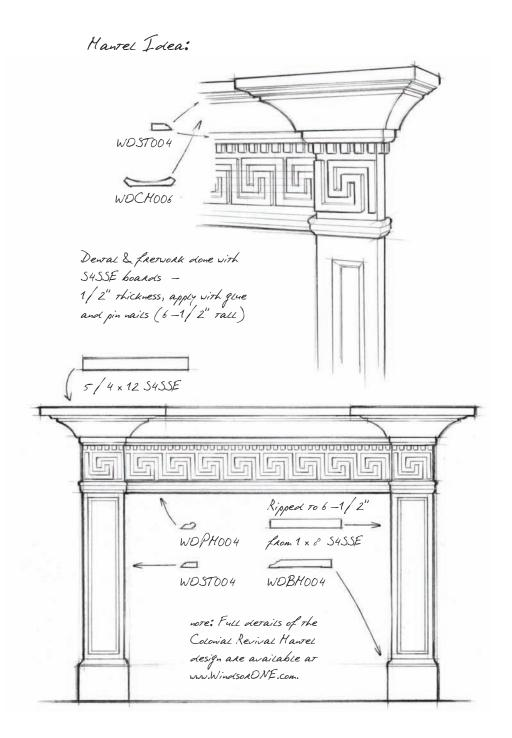
Ë		

#### AVAILABLE IN CURVED:

All WindsorONE molding profiles are available in Xtra Flex for arched windows and doorways.

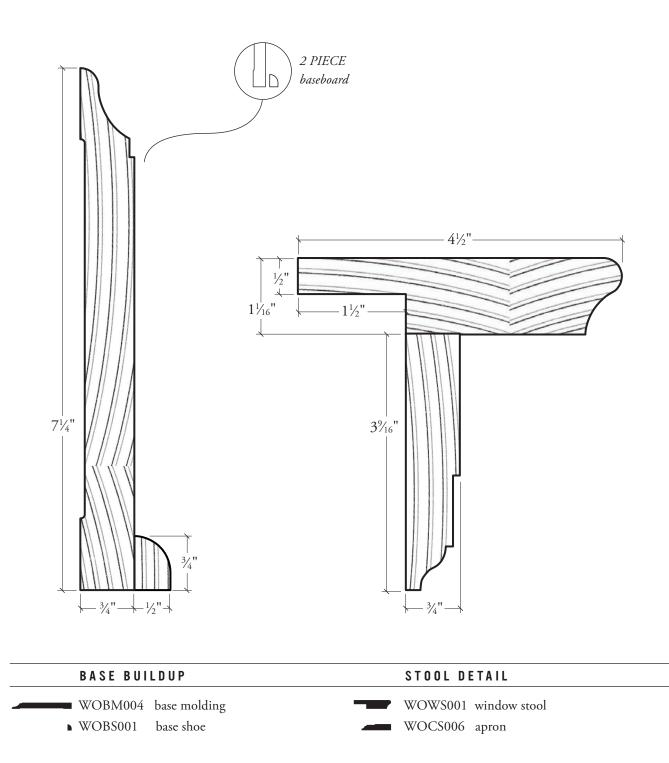


#### COLONIAL REVIVAL

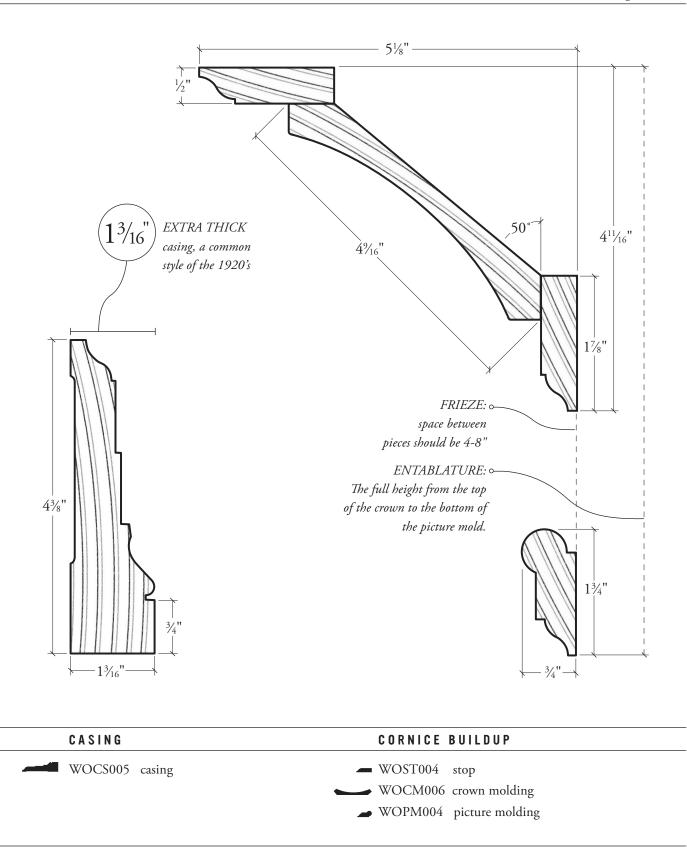




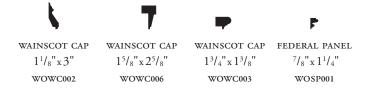
SCALE



a whole room molding collection







#### ROUNDING OUT THE MOLDING COLLECTION:

Wainscot caps and panel molding are designed to complement WindsorONE boards and specialty boards in

a variety of applications; Also look stunning when used in conjunction with the four WindsorONE molding styles.



1x4 S4SSE



1. WOWC002 as wainscot cap 2. WOWC003 as wainscot cap 3. WOSP001 as casing detail with WOCS009 beaded casing 4. WOWC006 as wainscot cap 5. WOSP001 as baseboard cap 6. WOWC002 as wainscot cap (1-6 all photos from the WindsorONE archive)

#### INSTALLATION SIMPLIFIED\*:

#### AVAILABLE IN CURVED:



Inside corners for wainscot caps, baseboard & crown should be coped for best results.



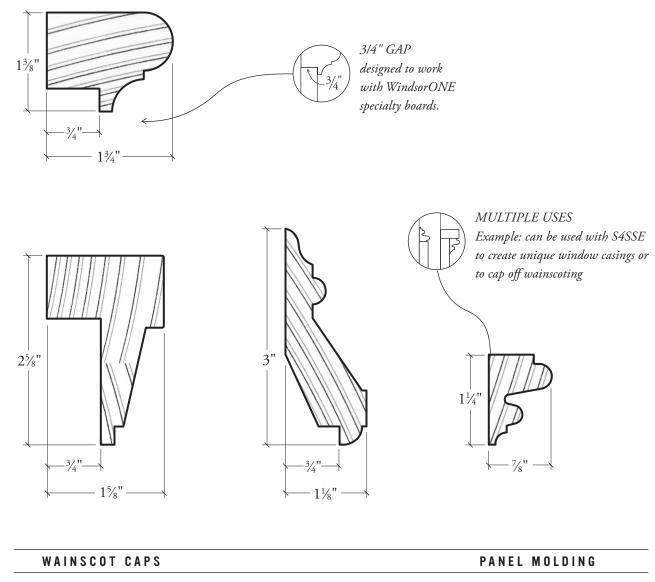
All WindsorONE molding profiles are available in Xtra Flex for arched windows and doorways.



WOWC003 wainscot cap

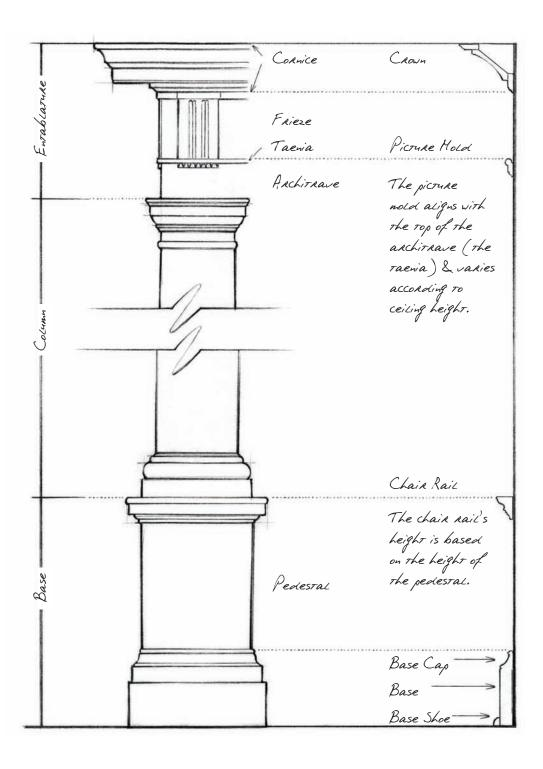
WOWC006 wainscot cap

#### WAINSCOT CAPS AND PANEL MOLDING



WOWC002 wainscot cap

▶ WOSP001 federal panel



#### **PROPORTION & SCALE USED SINCE ANCIENT TIMES:**

The moldings we use on our homes today are derived from the shapes and proportions established by the Greeks and Romans. The chart above show us the proper placement of moldings in a room is determined by the proportions in the Classical system. The chair rail or wainscot cap in a room is established by the height of the pedestal. The same with the crown and picture mold. Even the size of the casing is given by the classical orders.

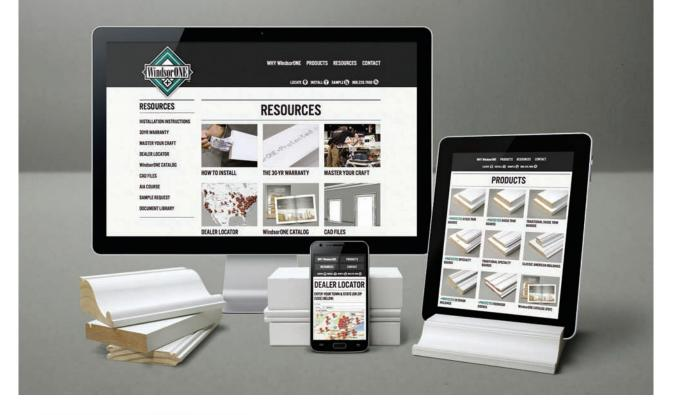
# YOUR DIGITAL TOOLBOX

DESKTOP & MOBILE -

at WindsorONE.com

INSTALLATION
PRODUCT INFO
DEALER LOCATO

CAD FILES Sample request One sheets INSTALL IDEAS WHY WindsorONE & MUCH MORE!





#### SHOW US YOUR WORK!

In addition to WindsorONE.com, our blog BackOfTheBoard.com is where we show off your work (& share what the W1 team is up to). Show us your work! Call Kurt at 888.229.7900 or send us photos with your contact info to BackOfTheBoard@WindsorONE.com



## PENETRATES TO THE CORE

#### PRESERVATIVES DELIVERED DEEP INTO THE CORE

The TRU-CORE<sup>®</sup> penetration technology takes five EPA registered decay and insect control preservatives and transports them to the core of the board, binding them to the wood fibers.

#### CARRIER, PENETRATION & FIXATION CHEMISTRY

5 Decay & Termite Preservatives (Including Formosan)

## WEATHER RESISTANT



WindsorONE+ Protected is resistant to many effects of weathering thanks to the new Weather Resistant System (WRS) additive. WRS provides you with a board that reduces the potential for cracking, swelling, and other weathering damage. Furthermore, the WRS improves the coating performance and breathability of your trim.

## SAFETY/GOLD IAQ RATING

#### MEETS U.S. STANDARDS OF SAFETY

WindsorONE TRU-CORE<sup>®</sup> is applied in the USA. Other treatments are typically done overseas (New Zealand, Chile, China) due to the expense of operations & handling requirements needed to meet USA Environmental, Air Quality, Health & Safety standards.

#### SAFE FOR INTERIOR USE

Gold IAQ rating, suitable for interior use

## PROTECTS HEARTWOOD

#### TRU-CORE® PENETRATES HEARTWOOD, OTHER TREATMENTS DO NOT FULLY PENETRATE ALL HEARTWOOD

TRU-CORE<sup>®</sup> fully penetrates heartwood (unlike other outdated technologies). Heartwood typically makes up 30% of a board.

## **30 YEAR WARRANTY**

Against rot, decay, formosan termites (& other wood eating insects). No end re-treatment required in the field to cut ends & nail holes. (Priming of cuts & nail holes still required.)

## HIGHER STANDARDS

#### TRU-CORE, MEETS/EXCEEDS STANDARDS:

- WindsorONE+ TRU-CORE\* Protected program uses 5 EPA registered and globally accepted carbon based preservatives for interior and exterior use approved by the manufacturer for use in the AWPA (American Wood Protection Association) wood use Categories UC2 and UC3A.
- TRU-CORE<sup>®</sup> Process treatments are used to meet numerous standards and specifications in New Zealand, Australia, U.S., UK, Pacific Islands, Hawaii, Japan, South Africa and many other areas of the world.
- TRU-CORE<sup>®</sup> Process treatments are approved by the Window and Door Manufacturer's Association of North America (WDMA) to be compliant with the WDMA IS-4 Standard.
- TRU-CORE® Process treatments are widely used to protect railway ties, decking, fencing, I-joists, plywood, framing, windows, doors, siding, trim, and many other wood products.

* PROTECTED TRIM BOARDS	© PROTECTED SPECIALTY BOARDS
♦ \$1\$2E	DUARDS
(w = west coast product)	◆TONGUE & GROOVE
reversible rough sawn on one side, smooth on others with eased edges	& SHIPLAP
nominal sizes   16' 20' 1x2 w w 1x3 w w 1x4 w w 1x6 w w 1x8 w w	$ SPBC4  5/8" \times 35/6" \\ SPBC6  2^{2}/_{32}" \times 5^{1}/_{2}" \\ SPBC8  2^{2}/_{32}" \times 7^{1}/_{4}" \\ WOBC6  3/4" \times 5^{3}/_{8}" \\ WOTG  2^{3}/_{32}" \times 5^{3}/_{8}" \\ WORS  3/4" \times 5^{1}/_{2}" \\ 230  3^{4}'' \times 7^{1}/_{2}" \\ \end{array} $
1x12 w w 5/4 x3 w w 5/4 x4 w w	<pre></pre>
5/4 x6       w       w         5/4 x8       w       w         5/4 x10       w       w         5/4 x12       w       w         8/4 x2       w       w         8/4 x4       w       w         8/4 x6       w       w	<ul> <li>W1-618 <sup>13</sup>/<sub>6</sub>" x 1<sup>1</sup>/<sub>2</sub>"</li> <li>W1-381K 1<sup>1</sup>/<sub>4</sub>" x 2"</li> <li>W1-381 1<sup>1</sup>/<sub>4</sub>" x 2"</li> <li>W1-516 <sup>3</sup>/<sub>32</sub>" x 1<sup>5</sup>/<sub>8</sub>"</li> <li>W1-640 1<sup>3</sup>/<sub>8</sub>" x 7<sup>1</sup>/<sub>4</sub>"</li> <li>W1-630 1<sup>7</sup>/<sub>16</sub>" x 2<sup>1</sup>/<sub>8</sub>"</li> <li>W1-634 1<sup>7</sup>/<sub>16</sub>" x 3<sup>1</sup>/<sub>4</sub>"</li> </ul>
<sup>8</sup> /4 x 8 w w	♦ TRADITIONAL
8/4 x 10 w w 8/4 x 12 w w	TRIM BOARDS
<b>•\$\$4\$\$E</b>	<b>♦ S 4 S S E</b>
smooth surface four sides	smooth surface four sides
nominal sizes   12' 16' 20' 1x2 e ·	nominal sizes   12' 16' 20' □ 1x2 e ·
$1x3 e \cdot 1x4 e \cdot w$ $1x5 e \cdot w$	$  1x3 e \cdot $ $  1x4 e \cdot w $ $  1x5 e \cdot w $
1x6 e · w	1x6 e · w
1x8 e • w	□1x8 e • w
1x10 e • w	□ 1x10 e • w
1x12 e • w	□1x12 e • w
$5/4 \times 3$ ·	$\Box$ $5/_{4}$ x 3 ·
$5/_{4X}4$ e •	<u> </u>
<sup>5</sup> / <sub>4</sub> x5 e •	5/4x5 e ·
<sup>5</sup> / <sub>4</sub> x6 e ·	<u> </u>
<sup>5</sup> / <sub>4 x</sub> 8 e •	<u> </u>
$\frac{5}{4 \times 10}$ e •	5/4 x 10 e ·
<sup>5</sup> / <sub>4 x</sub> 12 e ·	5/4 x 12 e ·



#### □ 1x2 e □ 1x3 e ⊐ 1x4 w 1x5 1x6 1x8 □ 1x10 □ 1x12 □ <sup>5</sup>/<sub>4</sub> x 3 $5/_{4} \times 4$ □ <sup>5</sup>/<sub>4</sub> x 5 <sup>5</sup>/<sub>4</sub>x6 e $\frac{5}{4} \times 8$ e $^{5}/_{4} \, x \, 10$ e . ∃ <sup>5</sup>/<sub>4</sub> x 12 e

#### **\*WARRANTY BASED ON** PROPER INSTALLATION

see www.WindsorONE.com/install for more information & FULL installation instructions.

♦ TRADITIONAL SPECIALTY DOADDS	<pre>◇TRADITIONAL MOLDINGS</pre>	
BOARDS	◇ C R O W N S	
◇TONGUE & GROOVE & SHIPLAP SPBC4 5%" x 35/16" SPBC6 23/32" x 51/2"	<ul> <li>₩OCM001 <sup>3</sup>/<sub>4</sub>" x 3%6"</li> <li>₩OCM004 1<sup>1</sup>/<sub>16</sub>" x 4"</li> <li>₩OCM005 <sup>3</sup>/<sub>4</sub>" x 4%6"</li> <li>₩OCM006 <sup>3</sup>/<sub>4</sub>" x 4%6"</li> </ul>	
$\implies$ SPBC8 $\frac{23}{32}$ x $7\frac{1}{4}$	◇ A P R O N S	
	WOCS004 <sup>3</sup> / <sub>4</sub> " x 3 <sup>9</sup> / <sub>16</sub> " WOCS006 <sup>3</sup> / <sub>4</sub> " x 3 <sup>9</sup> / <sub>16</sub> " WOCS007 <sup>3</sup> / <sub>4</sub> " x 3 <sup>1</sup> / <sub>2</sub> "	
◇BEADED CASING	⇒ STOOLS	
WOCS007 <sup>3</sup> / <sub>4</sub> " x 3 <sup>1</sup> / <sub>2</sub> "         WOCS008 <sup>3</sup> / <sub>4</sub> " x 4 <sup>1</sup> / <sub>4</sub> "         WOCS009 <sup>3</sup> / <sub>4</sub> " x 5 <sup>1</sup> / <sub>4</sub> "	WOWS001 1 <sup>1</sup> / <sub>16</sub> " x 4 <sup>1</sup> / <sub>2</sub> " WOWS002 1 <sup>1</sup> / <sub>16</sub> " x 4 <sup>1</sup> / <sub>4</sub> "	
WOCS010 <sup>3</sup> /4" x 3 <sup>1</sup> /2"	$\diamond$ C A S I N G S	
© TRADITIONAL MOLDINGS © CAPS	WOCS001 <sup>3</sup> /4" x 5 <sup>1</sup> /2" WOCS003 <sup>3</sup> /4" x 4 <sup>1</sup> /4" WOCS005 1 <sup>3</sup> / <sub>16</sub> "x 4 <sup>3</sup> /8" WOCS007 <sup>3</sup> /4" x 3 <sup>1</sup> /2"	
- WOHC001 1 <sup>5</sup> /16"x 2 <sup>1</sup> /4"	◇ S P E C I A L T Y	
$\begin{cases} & \text{WOWC002 } 1\frac{1}{8}\text{"x } 3\text{"} \\ & \text{WOWC003 } 1\frac{3}{8}\text{"x } 1\frac{3}{4}\text{"} \\ & \nabla & \text{WOWC006 } 1\frac{5}{8}\text{"x } 2\frac{5}{8}\text{"} \\ & & \text{WOWC006 } 1\frac{5}{8}\text{"} \\ & & & \text{WOWC006 } 1\frac{5}{8}\text{"} $	<ul> <li>✓ WOCH001 1<sup>5</sup>/<sub>8</sub>"x 2<sup>1</sup>/<sub>4</sub>"</li> <li>✓ WOCM002 <sup>3</sup>/<sub>4</sub>"x 4<sup>5</sup>/<sub>16</sub>"</li> <li>✓ WOCM003 1<sup>5</sup>/<sub>8</sub>"x 4"</li> </ul>	
	◇ COLLECTIONS	
<ul> <li>₩OSP001 <sup>7</sup>/<sub>8</sub>"x 1<sup>1</sup>/4"</li> <li>₩OPM004 <sup>3</sup>/<sub>4</sub>"x 1<sup>3</sup>/<sub>4</sub>"</li> <li>₩OST001 <sup>7</sup>/<sub>6</sub>"x 1<sup>1</sup>/<sub>6</sub>"</li> </ul>	& BUILDUPS	
<ul> <li>── WOST004 ½" x 17%"</li> <li>¬&gt; WOCV001 ¾"x 7%"</li> </ul>	CLASSICAL COLONIAL	
□ WOBS001 ½"x ¾"	GREEK REVIVAL	
$\diamond$ b a s e s		
WOBM001 1 <sup>3</sup> / <sub>16</sub> " x 7 <sup>1</sup> / <sub>4</sub> " WOBM002 <sup>3</sup> / <sub>4</sub> " x 5 <sup>1</sup> / <sub>2</sub> " WOBM003 <sup>3</sup> / <sub>4</sub> " x 7 <sup>1</sup> / <sub>4</sub> "		

⊐ WOBM003 ¾"x 7 ¼" WOBM004 <sup>3</sup>/<sub>4</sub>" x 7<sup>1</sup>/<sub>4</sub>"

#### WOPB001 1<sup>3</sup>/<sub>8</sub>" x 8"

#### **NEED ANY SAMPLES?**

Trim Boards? Specialty Boards? Moldings? Need a shirt? Call Kurt, he'll hook you up with whatever you need.

COLONIAL REVIVAL

#### HAVE ANY QUESTIONS?

Looking for installation advice? Product specs? Dealer locations?

### **CALL KURT:** 888.229.7900

*Key*: ⊕ - + PROTECTED w/ 30yr warranty\* ◇ - Traditional e - available on East Coast e - available on West Coast WindsorONE+ manufactured by Windsor Surry Company, an affiliate of Windsor Mill | Manufactured in the U.S.A. ©2014 WindsorONE

## 

10 Things Kurt "The Kilt" Says About +Protected Trim Boards



### PROTECTED TO THE CORE; FULL PENETRATION

Because unlike the other guys, we're assuming you'll actually want to cut the material at some point.



### PROTECTED AGAINST ROT, INSECTS & MOLD

Does not protect against your mother-in-law, hangovers, airport security, etc.



**DURABLE FOR EXTERIOR & SAFE FOR INTERIOR** Gold Indoor Air Quality Rating, low VOC's & California Hippie Approved.



## WEATHER RESISTANT SYSTEM

Water is for drinking, not trim boards.



## MINIMIZES NATURAL TENDENCY TO DISTORT

Unlike the explanation your 16 year old told you about how the family car ended up in the pond out on Route 1.



### NO KNOTS; YOUR BOARDS ARE ALWAYS CLEAR

Imagine that, you can actually use every foot you pay for.



## PROTECTION NOT DIMINISHED

By shaping, planing, sanding, fastening or molding (actual use does not void the warranty).



## THE CUT SURFACES ONLY NEED PRIMING

No need to also apply special protection (we took care of that for you).



## BACKED BY A 30 YEAR LIMITED\* WARRANTY

The "limitation" is you have to install it correctly (for an example, see note on priming cuts).



## BUILD AMERICA: MANUFACTURED IN THE U.S.A.

Because everything else you bought was made in China.

#### INSTALLATION SIMPLIFIED\*:



Store on stringers, and out of weather:

Material should be >12" off the ground. Keep covered if outside & allow air flow underneath.



**Install dry material:** Do not install trim boards with a moisture content over 18%.

Acclimate to the environment: For interior trim, store inside the structure until the products reach approx 8% moisture content. For exterior trim, store in locations such as a garage that is not heated and is well ventilated. For more information please visit: www.windsorone.com/moisturecontrol

\*SEE FULL INSTALLATION INSTRUCTIONS. WindsorONE+ should be stored, installed, handled & maintained correctly for the best performance. For complete installation guidelines & the WindsorONE+ protected warranty, visit www.WindsorONE.com or call 888.229.7900.

## CONTACT



Product inquiries? Installation advice? Relationship issues? Trouble sleeping at night?

**CALL KURT** Kurt "The Kilt" Williams Kurt@WindsorONE.com 888.229.7900

GET SOCIAL



Join us on Facebook & Pinterest Facebook.com/WindsorONE Pinterest.com/WindsorONE

got wood?

Wood is a renewable resource when responsible forestry practices are used. This is why all WindsorONE logs are harvested from sustainable tree farms, many of which are grown on rehabilitated cattle land.... that's right, we're bringing the forests back baby!

Windsor Mill, 7950 Redwood Drive Suite #4, Cotati CA 94931-3054 WindsorONE.com ©2014





#### CRAFTSMANSHIP PAYS



Show off the detail work on your projects and generate more referrals.

### HEALTH STARTS AT HOME

Gold Indoor Air Quality Rating with a 30 yr warranty against rot, insects and mold.



Manufactured in the U.S.A., craftsmanship from Willits, CA & Surry, VA. WindsorONE.com



Windsor Mill 7950 Redwood Dr. #4, Cotati, CA 94931 | We want to hear from you! call: 888.229.7900 ©2014 WindsorONE